PARTITA

Designed by Faruk Malhan



VALUE PROPOSAL



With the unique leg design, Partita outshines a contemporary and plain design language. The design language preferred strikes a fundamental tone by simplifying all expressions, concealing all details, and serving all modern needs without displaying the complexity of a configuration. The main design idea aims to keep alive an effect of naturalness, to help the touch of naturally treated wood surfaces in the quest of a silent pleasure.



PARTITA

Designed by Faruk Malhan

PRODUCTION TIME



6-8 weeks + Shipping

ASSEMBLY NOTES



The product is delivered disassembled.

OPTIONAL ADD-ONS



Mini Screen Vertebra

* It must be ordered separately.

WARRANTY



The warranty period shall be two years as of the date of delivery of the product.

Any malfunction that arises out of such use of the product that is in breach of the requirements and specifications set forth within the relevant user's manual shall be excluded from the warranty scope.

Warranty does not apply to customer's own fabric, leather, or other materials.

CLEANING & MAINTENANCE



Clean with a damp cloth with no chemical agents.

The maintenance and cleaning instructions for fabric, wood, marble, glass, metal and plastic used in our products are available in the cleaning and maintenance manual.

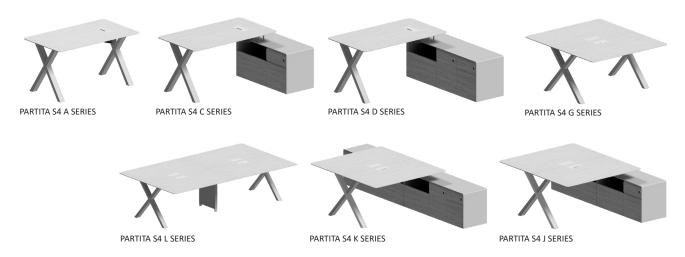


f * Please scan the QR code to see the cleaning and maintenance manual.

TYPE CODE



Workstations



Meeting Table



Bar Height Table



Executive Table



Bench



PARTITA BENCH SERIES

GLOSSARY



TYPE CODE SYSTEM

A0814K

TYPE CODE EXPLAINED

single desk / 800 mm table Depth / 1400 mm table lenght / cable cover

A0814K

PRODUCT TYPES

- A Single desk
- **C** Single desk with side cabinet
- **D** Single desk with long side cabinet
- **G** Double desk
- J Double desk with side cabinet
- K Double desk with long side cabinet
- L Four Seater Desk
- **YM** Executive desk
- **TM** Meeting table
- **PBM** Partita bar table

A**08**14K

TABLE Depth

08 800 mm16 1600 mm

A08**14**K

TABLE LENGTH

- **14** 1400 mm
- **16** 1600 mm
- **18** 1800 mm
- **28** 2800 mm
- **32** 3200 mm
- **200** 2000 mm
- **240** 2400 mm **288** 2880 mm
- **300** 3000 mm
- **360** 3600 mm
- **420** 4200 mm
- **480** 4800 mm
- **600** 6000 mm
- **720** 7200 mm

A0814K

SPECIAL FEATURES

- **K** Cable cover
- **RK** Right cable cover
- **LK** Left cable cover
- **D** Leather
- **M** Marble



OPERATIONAL DESK

Tabletop: Laminated on 18 mm MDF Cable Tray & Grommet: Powder coated steel

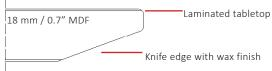
Legs: Wood veneer wrapped on aluminum

Storage Unit:

Body: Powder coated sheet metal

Doors & Backing Panels: Laminated 18 mm chipboard

Tabletop Edge Treatment



Note: Tabletops, storage doors, and backing panels all have the same finish or laminate color.



Wood Veneer & Finish



10371 WHITE OAK Natural Finish



10766 SMOKE OAK Natural Finish



13991 GREY OAK Natural Finish

Metal Finish









PARTITA S4 A SERIES



PARTITA S4 A0814K

Overall Width: 1400 mm / 55.1" Overall Depth: 800 mm / 31.5" Overall Height: 740 mm / 29.1"



PARTITA S4 A0818K

Overall Width: 1800 mm / 70.8" Overall Depth: 800 mm / 31.5" Overall Height: 740 mm / 29.1"



0.224 m³ 33 kg 7.91 cbft³ 72.75 lbs



PARTITA S4 A0816K

Overall Width: 1600 mm / 62.9" Overall Depth: 800 mm / 31.5" **Overall Height:** 740 mm / 29.1"







- Single desk series, one seater workstation
- The models above feature one powder coated sheet metal cable grommet and a cable management tray attached under the desk
- Cable management product Vertebra should be ordered separately.
- The models in this series are compatible with both Koleksiyon Panel MPS and OPF Panel series. Please see the Koleksiyonscreen spec

PARTITA S4 C SERIES



PARTITA S4 C0814LK

Overall Width: 1655 mm / 65.1"

Overall Depth: 1225 mm / 48.2" Overall Height: 740 mm / 29.1"

A: 1400 mm / 55.1" B: 800 mm / 31.5"



PARTITA S4 C0814RK

Overall Width: 1655 mm/ 65.1"

Overall Depth: 1225 mm / 48.2" A: 1400 mm / 55.1"
Overall Height: 740 mm / 29.1" B: 800 mm / 31.5"



PARTITA S4 C0816LK

Overall Width: 1855 mm / 73" Overall Depth: 1225 mm / 48.2"

A: 1600 mm /62.9" **Overall Height:** 740 mm / 29.1" B: 800 mm / 31.5"

0.57 m³ 80.1 kg 20.13 cbft³ 176.59 lbs



PARTITA S4 C0816RK

Overall Width: 1855 mm / 73" Overall Depth:1225 mm / 48.2"

A: 1600 mm /62.9" **Overall Height:** 740 mm / 29.1" B: 800 mm / 31.5"



Width: 1050 mm / 41.3" **Depth:** 460 mm / 18.1" Height: 570 mm / 22.4"

- Single desk series, one seater workstation
- Featuring a storage unit with two drawers and a system unit storage providing power access to the table through a circular gap at the bottom tray.
- Top drawer features a central locking system and the product comes with two copies of keys.
- The models above feature one powder coated sheet metal cable grommet and a cable management tray attached under the desk.
- The models in this series are compatible with both Koleksiyon Screen MPS and OPF Panel series. Please see the Koleksiyon Screen spec sheet.



PARTITA S4 D SERIES



PARTITA S4 D0814LK

Overall Depth: 1635 mm /64.3"



25.00 cbft¹

Overall Width: 1655 mm / 65.1"

Overall Height: 740 mm / 29.1" **B:** 800 mm / 31.5"

A: 1400 mm / 55.1"



PARTITA S4 D0814RK

Overall Width: 1655 mm / 65.1" Overall Depth: 1635 mm / 64.3" Overall Height: 740 mm / 29.1"

A: 1400 mm / 55.1" B: 800 mm / 31.5"

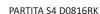


PARTITA S4 D0816LK

Overall Width: 1855 mm / 73" **Overall Depth:** 1635 mm /64.3"

A: 1600 mm / 62.9" **B:** 800 mm / 31.5" Overall Height: 740 mm / 29.1"





Overall Width: 1855 mm / 73" **Overall Depth:**1635 mm /64.3"

A: 1600 mm / 62.9" **B:** 800 mm / 31.5" Overall Height:740 mm / 29.1"



PARTITA S4 D0818LK

Overall Width: 2055 mm / 80.9" Overall Depth: 1635 mm / 64.3" Overall Height: 740 mm / 29.1"

0.739 m³ 106 kg 26.09 cbft³ 233.69 lbs

A: 1800 mm / 70.8" B: 800 mm / 31.5"



PARTITA S4 D0818RK

Overall Width: 2055 mm / 80.9" Overall Depth: 1635 mm / 64.3"

Overall Height:740 mm / 29.1"

A: 1800 mm / 70.8" B: 800 mm / 31.5"

Storage Dimensionss:

Width:1460 mm / 57.4" Depth: 460 mm / 18.1" Height: 570 mm / 22.4"

- Single desk series, one seater workstation
- Featuring two storage units; one with drawers, one with doors and a system unit providing power access to the table through a circular gap at the bottom tray.
- Both the top drawer and the door features a lock and the product comes with two copies of keys.
- The drawer unit features a central locking system.
- The models above feature one powder coated sheet metal cable grommet and a cable management tray attached under the desk.
- The models in this series are compatible with both Koleksiyon Screen MPS and OPF Panel series. Please see the Koleksiyon Screen spec sheet.



PARTITA S4 G SERIES









PARTITA S4 G1614KT

Overall Width: 1400 mm / 55.1" Overall Depth: 1600 mm / 62.9" Overall Height: 740 mm / 29.1" PARTITA S4 G1616KT

Overall Width: 1600 mm/62.9" Overall Depth: 1600 mm / 62.9" Overall Height: 740 mm / 29.1"

Product Description:

- Double desk series, two seater workstation
- The models above feature one powder coated sheet metal cable grommets and a cable management tray attached under the desk.
- Cable management product Vertebra should be ordered separately.
- The center line is compatible with Koleksiyon Screen APF models to create separate work surfaces. Please see the Koleksiyon Screen spec sheet.

PARTITA S4 J SERIES



1.049 m³ 157 kg 37.04 cbft³ 346.13 lbs



1.065 m³ 186.4 kg 37.61 cbft³ 410.94 lbs

PARTITA S4 J1614KT

Overall Width: 1648 mm / 64.8" Overall Depth: 2100 mm / 82.6" Overall Height: 740 mm / 29.1"

A: 1400 mm / 55.1" **B:** 1600 mm / 62.9" PARTITA S4 J1616KT

Overall Width: 1848 mm / 72.7"

Overall Depth: 2100 mm /82.6" **A:** 1600 mm / 62.9" **Overall Height:** 740 mm / 29.1" **B:** 1600 mm / 62.9"

Storage Dimensionss:

Width: 2100 mm / 82.6" Depth: 460 mm / 18.1" Height: 570 mm / 22.4"

- Double desk series, two seater workstation
- Featuring a storage unit with two drawers and a system unit storage providing power access to the table through a circular gap at the bottom tray.
- Top drawer features a lock and the product comes with two copies of keys.
- The models above feature one powder coated sheet metal cable grommets and a cable management tray attached under the desk
- The center line is compatible with Koleksiyon Screen APF models to create separate work surfaces. Please see the Koleksiyon Screen spec sheet.



PARTITA S4 K SERIES



PARTITA S4 K1614KT

Overall Width: 1648 mm / 64.8" Overall Depth: 2920 mm /114.9" Overall Height: 740 mm / 29.1"

4.9" **A:** 1400 mm / 55.1" **B:** 1600 mm / 62.9"

PARTITA S4 K1616KT

Overall Width:1848 mm / 72.7"

Storage Dimensionss:

Width: 2920 mm / 114.9" **Depth:** 460 mm / 18.1" **Height:** 570 mm / 22.4"

Product Description:

- Double desk series, two seater workstation
- Featuring two storage units; one with drawers, one with doors and a system unit providing power
 access to the table through a circular gap at the bottom tray.
- Both the top drawer and the door features a lock and the product comes with two copies of keys.
- The drawer unit features a central locking system.
- The models above feature two powder coated sheet metal cable grommets and a cable management tray attached under the desk
- The center line is compatible with Koleksiyon Panel APF models to create separate work surfaces.
 Please see the Koleksiyonscreen spec sheet.

PARTITA S4 L SERIES



PARTITA S4 L1628KT

Overall Width: 2800 mm / 110.2''Overall Depth: 1600 mm / 62.9''Overall Height: 740 mm / 29.1''



PARTITA S4 L1632KT

Overall Width: 3200 mm / 125.9" Overall Depth: 1600 mm / 62.9" Overall Height: 740 mm / 29.1"

- Work station for four seater.
- The models above feature four powder coated sheet metal cable grommets and a cable management tray attached under the
 desk.
- Features a powder coated sheet metal support leg suitable for cable alignment.
- The center line is compatible with Koleksiyon Panel APF models to create separate work surfaces. Please see the Koleksiyonscreen spec sheet.



MEETING TABLES

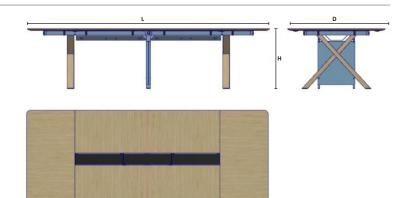
Tabletop: Laminated or veneered 18mm MDF

Grommets: Selected wood veneer wrapped on aluminum

or powder coated aluminum.

Cable Tray: Powder coated sheet steel **Legs:** Wood veneer wrapped on aluminum **Support Legs:** Powder coated sheet metal

Note: Laminate tabletops feature powder coated metal grommets, while veneered tabletops feature wood veneer grommets.



Tabletop Edge Treatment







PARTITA S4 TM SERIES



PARTITA S2 TM300

Overall Width: 3000 mm / 118.1" Overall Depth: 1210 mm /47.6" Overall Height: $740 \text{ mm} / 29.1^{\prime\prime}$





PARTITA S2 TM360

Overall Width: 3600 mm /141.7" Overall Depth: 1210 mm / 47.6" Overall Height: 740 mm / 29.1"

0.471 m³ 156.8 kg 16.63 cbft³ 345.68 lbs




PARTITA S2 TM420

Overall Width: 4200 mm / 165.3" Overall Depth: 1210 mm / 47.6" Overall Height: 740 mm / 29.1"



PARTITA S2 TM480

Overall Width: 4800 mm / 188.9" Overall Depth: 1210 mm / 47.6" Overall Height: 740 mm/29.1"



PARTITA S2 TM600

Overall Width: 6000 mm / 236.2" **Overall Depth:** 1210 mm /47.6" Overall Height: 740 mm / 29.1"



PARTITA S2 TM720

Overall Width: 7200 mm / 283.4" Overall Depth: 1210 mm / 47.6" Overall Height: 740 mm/ 29.1"

- The support legs are suitable for cable management alignments in the models above.
- The models above feature powder coated sheet metal cable grommets along the center and a cable management tray attached under the desk.



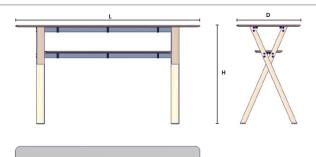
BAR HEIGHT TABLE

Tabletop: Laminated or veneered 18mm MDF

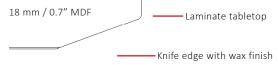
Shelf: Laminated MDF

Support Frame: Powder coated aluminum

Legs: Veneer wrapped aluminum



Tabletop Edge Treatment





Laminate



3153 LIGHT GREY











Wood Veneer & Finish



10371 WHITE OAK Natural Finish



10766 SMOKE OAK Natural Finish



Metal Finish



MEETING TABLE



PARTITA S1 PBM SERIES



PARTITA S1 PBM200

Overall Width: 2000 mm / 78.7" **Overall Depth:** 690 mm / 27.1" Overall Height: 1070 mm / 42.1"





PARTITA S1 PBM240

Overall Width: 2400 mm / 94.4" Overall Depth: 690 mm / 27.1" Overall Height: 1070 mm / 42.1"



PARTITA S1 PBM200 USB (USB ports) Overall Width: 2000 mm / 78.7' Overall Depth: 690 mm / 27.1" Overall Height: 1070 mm / 42.1"



PARTITA S1 PBM240 USB (USB ports) Overall Width: 2400 mm / 94.4" Overall Depth: 690 mm / 27.1" Overall Height: 1070 mm / 42.1"

- Bar height table with a laminated mdf storage shelf that adds function to the product and adds balance to the structure.
- The models above do not feature cable grommets
- USB models feature two USB ports on the storage shelf
- The edges feature wax finish instead of edgebanding, making the product more sustainable.
- The knife edge gives the 18mm thick MDF tabletop a thinner and sleek profile without compromising material thickness and strength.
- Recommended seat height is 750mm for bar chairs or stools to be configured with this series.



EXECUTIVE TABLE

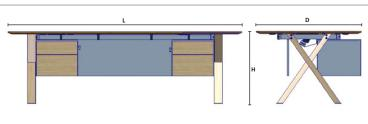
Tabletop (1): Selected wood veneer on 25mm MDF Tabletop Extension (2): Black leather, or marble Cable Grommets: Wood veneer wrapped on aluminum Legs: Selected wood veneer wrapped on aluminum

Privacy Panel: Lacquered MDF

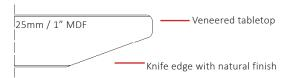
Storage Unit:

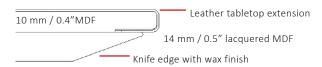
Body: Lacquered on MDF

Doors: Selected wood veneer on MDF











Marble







BRUNO PERLA

D.EMPERADOR

CARRARA WHITE

VEGA LIGHT

Wood Veneer & Finish







Lacquers



Leather



Metal Finish





PARTITA MKM S3 YM SERIES



PARTITA MKM S3 YM200 **Overall Width:** 2000 mm /78.7" Overall Depth: 1080 mm / 42.5" Overall Height: 740 mm / 29.1"





PARTITA MKM S3 YM240M Overall Width: 2400 mm / 94.4" Overall Depth: 1080 mm / 42.5" Overall Height: 740 mm / 29.1"



Overall Depth: 1080 mm/ 42.5"



PARTITA MKM S3 YM240D Overall Width: 2400 mm / 94.4" Overall Depth: 1080 mm / 42.5" Overall Height: 740 mm/ 29.1"



PARTITA MKM S3 YM288D Overall Width: 2880 mm / 113.3" Overall Depth: 1080 mm / 42.5" Overall Height: 740 mm / 29.1"





Overall Height: 740 mm/ 29.1"

Product Description:

- Dual material tabletop executive table series
- Two suspended storage units featuring two locking drawers on each side with central locking system
- The bottom surfaces of the drawers are lined with felt
- The product includes two copies of the drawer key lock
- Soft closing drawer mechanism
- Privacy panel included in the models above
- YM200 features an option with single material venereed tabletop, no suspended storage, and no privacy panels

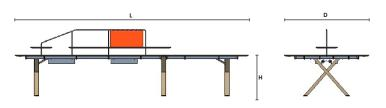
0. 568 m³ 152.8 kg 20.06 cbft³ 336.87 lbs

The models above feature a venereed on aluminum cable grommet and a powder coated cable management tray attached under the desk.



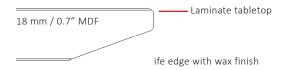
PARTITA BENCH

Tabletop 1: Laminated 18mm MDF Tabletop 2: Laminated 18mm MDF Cable Grommets: Powder coated steel Legs: Wood veneer wrapped aluminum Mini Screen Panel: Selected textiles Raised Shelves: Laminated 18mm MDF



2

Tabletop Edge Treatment









3153 LIGHT GREY





4598 REAL OAK



4599 DARK OAK





Wood Veneer & Finish



10371 WHITE OAK Natural Finish



10766 SMOKE OAK Natural Finish



13991 GREY OAK Natural Finish

Fabric

B Era Alba Valor

c Furnilana Jet Torino Jeans

Metal Finish









PARTITA BENCH N1644



PARTITA BENCH N1644

Overall Width: 4400 mm /173.2" Overall Depth: 1600 mm / 62.9" Overall Height: 743 mm / 29.2"

- Dual material tabletop for division and collaboration on the work surface at the same time
- Features a mini fabric screen panel
- Features two raised shelf surfaces hovering over the tabletop, providing a twist in the design and functional additional surface
- This model features four cable grommets and a cable management tray attached under the desk.

CABLE MANAGEMENT



The cable management configurations differ based on the models. Red lines indicate cable alignments.

A, G SERIES

Note: Vertebra must be ordered separately.



PARTITA S4 A0814K



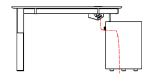


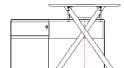


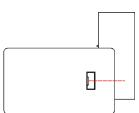
C, D, J ,K SERIES



PARTITA S4 C0814RK



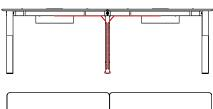




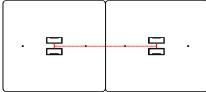
L SERIES



PARTITA S4 L1628KT







CABLE MANAGEMENT

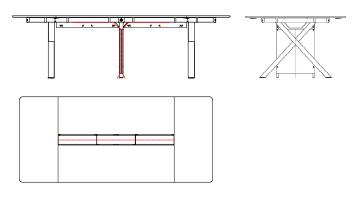


The cable management configurations differ based on the models. Red lines indicate cable alignments.

TM SERIES

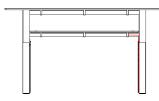


PARTITA S4 TM240



PUBLIC TABLE SERIES









CABLE MANAGEMENT

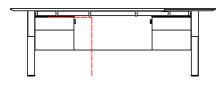


The cable management configurations differ based on the models. Red lines indicate cable alignments.

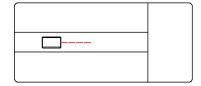
EXECUTIVE SERIES



PARTITA MKM S3 YM240D







;koleksiγon