MANTA

Designed by **ATELIER XTERIER**



VALUE PROPOSAL



This meticulously designed sophisticated and minimalist coffee table, developed specifically for outdoor use, is also highly practical for indoor spaces. Its lightweight structure, various color options, and adjustable leg levels make it stand out.



MANTA

Designed by

ATELIER XTERIER

PRODUCTION TIME



6-8 weeks + Shipping

ASSEMBLY NOTES



The product is delivered assembled.

AREA OF USE



Suitable for both Indoor and Outdoor use.

WARRANTY



The warranty period shall be two years as of the date of delivery of the product.

Any malfunction that arises out of such use of the product that is in breach of the requirements and specifications set forth within the relevant user's manual shall be excluded from the warranty scope.

Warranty does not apply to customer's own fabric, leather, or other materials.

CLEANING & MAINTENANCE



Clean with a damp cloth with no chemical agents.

The maintenance and cleaning instructions for fabric, wood, marble, glass, metal and plastic used in our products are available in the cleaning and maintenance manual.

*Please scan the QR code to see the cleaning and maintenance manual.



COLOURS & MATERIALS



Tabletop: Powder coated aluminum **Base:** Powder coated aluminum

Note: The tabletop and the base come in one piece, and the selected finish colors apply to both parts.

*Color and material preference cannot be made other than product images.





0.289 m³ 12.94 kg 10.20 cbft³ 28.52 lbs

0.155 m³ 7.36 kg 5.47 cbft³ 16.22 lbs





RED RALL 3033 SANDY NC30506



IE ANTIQ PALM SANDY NC72075



IE WHITE SANDY NC91119



COFFEE BROWN METALLIC SANDY NC81033





RED RALL 3033 SANDY NC30506



IE ANTIQ PALM SANDY

NC72075



IE WHITE SANDY NC91119



COFFEE BROWN METALLIC SANDY NC81033



LIGHT GREY 169 J MATT SANDY NC72945

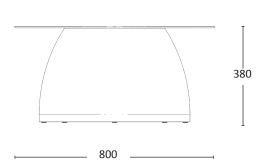


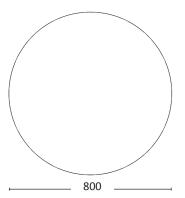
IE HONEY STARKY SANDY NC11057

TYPOLOGY



MANTA COFFEE TABLE SERIES





Dimensions:

Width: 800 mm / 31.5" Depth: 800 mm / 31.5" Height: 380 mm / 14.6"

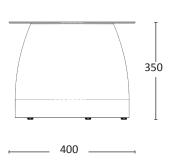
Product Description:


- The Pablo tables feature a powder coated aluminum tabletop and base that come in one piece.
- The materials and surface treatments are suitable for indoor and outdoor use.

TYPOLOGY



MANTA COFFEE TABLE SERIES





Dimensions:

Width: 400 mm / 15.3" Depth: 400 mm / 15.3" Height: 350 mm / 13.2"

Product Description:

- The Pablo tables feature a powder coated aluminum tabletop and base that come in one piece.
- The materials and surface treatments are suitable for indoor and outdoor use.

:koleksiγon